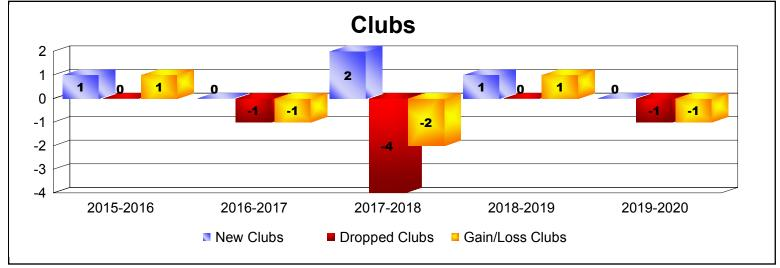
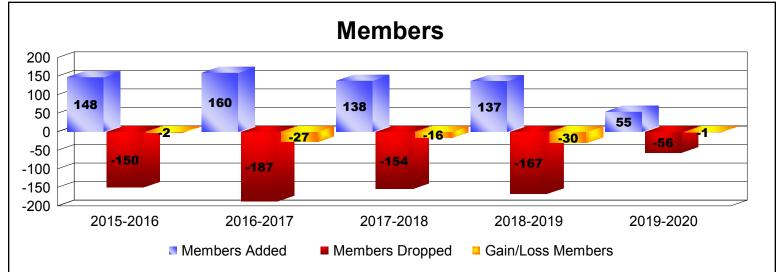
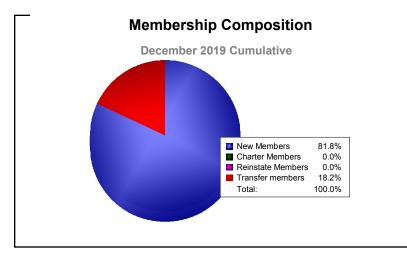
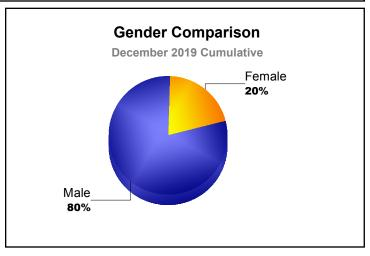
District 1110N As of December 2019 Cumulative

Year	New Clubs	Dropped Clubs	Gain/ Loss Clubs	New Members	Charter Members	Reinstate Members	Transfer Members	Total Member Added	Total Members Dropped	Gain/ Loss Members
2015-2016	1	0	1	107	23	0	18	148	-150	-2
2016-2017	0	-1	-1	130	0	1	29	160	-187	-27
2017-2018	2	-4	-2	72	47	2	17	138	-154	-16
2018-2019	1	0	1	97	27	1	12	137	-167	-30
2019-2020	0	-1	-1	45	0	0	10	55	-56	-1
Average	1	-1	0	90	19	1	17	128	-143	-15









MBR0065 Page 1 of 1 1/6/2020 4:32:40AM